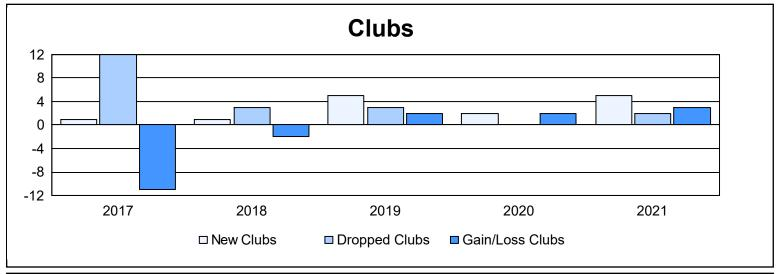
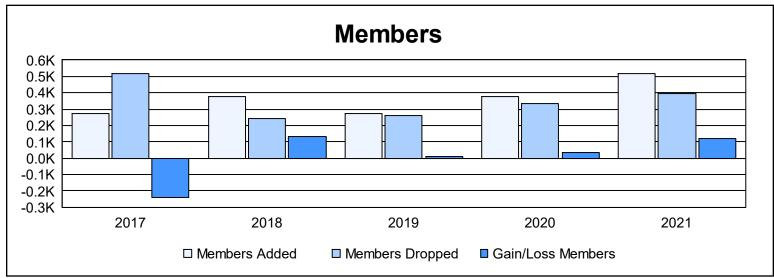
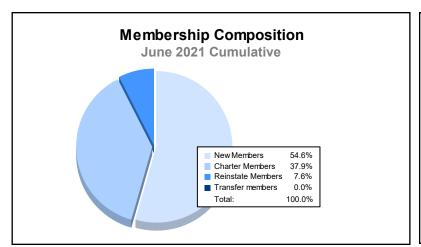
District 301 C

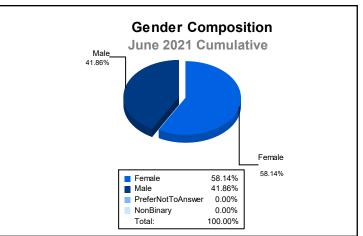
As of June 2021 Cumulative

Year	New Clubs	Dropped Clubs	Gain/ Loss Clubs	New Members	Charter Members	Reinstate Members	Transfer Members	Total Member Added	Total Members Dropped	Gain/ Loss Members
2016-2017	1	12	-11	189	74	13	0	276	517	-241
2017-2018	1	3	-2	259	95	23	1	378	245	133
2018-2019	5	3	2	125	134	10	1	270	260	10
2019-2020	2	0	2	172	68	131	3	374	337	37
2020-2021	5	2	3	281	195	39	0	515	393	122
Average	3	4	-1	205	113	43	1	363	350	12









MBR0065 Page 2 of 2 5/10/2022 2:53:35AM